# Trends in E-Governance A Global Perspective





Dr. Marc Holzer

Dean, School of Public Affairs and Administration

Director, The E-Governance Institute,

Rutgers, The State University of New Jersey, Campus at Newark

School of Public Affairs & Administration

Newark, New Jersey

The E-Governance Institute

### **Transformation to E-Government**

# E-Government - the online delivery of public services and information to citizens and businesses

- E-government is the application of ICTs in the public sector to optimize its internal and external functions, and provide government and business with a set of tools that can potentially transform the way in which interactions take place and services are delivered (UNDESA, 2003).
- E-government is the use of ICTs in public administration, combined with organizational change, in order to improve public services and democratic processes and strengthen support for public policies (Liikaanen, 2003).

ICTs, unlike televisions and radios, can enable citizens to demand and obtain desired information when online.

### **Transformation to E-Government**

### **■** Benefits of E-Government:

- ✓ increased government accountability to citizens
- ✓ greater public access to information
- ✓ more efficient and effective government



#### ■ Potential of E-Government:

- ✓ A major transformation of the way the government conducts business
- Reversal of long-term loss of social capital

### **Traditional Bureaucratic Paradigm**


- •standardization
- departmentalization
- operational cost-efficiency



### **E-Government Paradigm**

- coordinated network building
- •external collaboration
- customer services

### **E-Government** – an intersection of multidisciplinary areas



Knowledge and understanding of the factors related to more extensive use of e-government would help administrators make maximum use of technology in government in the most appropriate manner.

### Stages of E-Government Growth

■ Growth of e-government in terms of various stages

Information — Transactions \_\_\_\_\_ Participation

Each stage offers progressive levels of technical sophistication

"One-stop government" for citizens, which is a state where all public agencies are inter-connected, and the citizen is able to access services from any public agency at a single location.



# e-Government (Information)

- Citizen Access to Information
- Government Functions and Services
- Directory & Directions to Parks and Community Centers
- Calendar of City-Sponsored Events & Activities
- Property Information
- Citizen Services
- Job Postings
- Phone & Staff Directories
- Meeting Notices
- City Statistics
- Tourist Information

# e-Government (Transaction)

- License Renewal & Payment
- Payment of Parking Tickets, Fines
- Registration for Functions
- Interactive Job Applications
- Online Permits, Business Licenses, Court Documents
- Online Purchase Orders, Bid Documents
- Sales Tax Collection
- Distance Learning
- Webcasting of City/County Meetings
- Communications with Local Leaders

# e-Government (Participation)

# Digital Democracy

- Open Policy Forum
- Bulletin Boards
- E-Meetings
- E-Petitions, E-Jurisdiction, E-Referenda
- E-Newsletters

### Features of e-Government

- 1. Always Open (24 Hour City Hall)
- 2. Locality Neutral
- 3. Faster Transactions
- 4. No Lines
- 5. Saves Government Money

### Features of e-Government

- 6. Citizen Satisfaction
- 7. Business Satisfaction
- 8. Improved Security Applications
- 9. Language Options
- 10. Greater Citizen Participation

# What is Web 2.0?

- Second generation Internet-based services
- Social networking sites
- Wikis
- Communication tools
- Folksonomics
- Mobile Internet/Devices
  - Cameras
  - Text messaging

### ■ Mission:

To explore how the internet and other information technologies (IT) have and will continue to impact on the productivity and performance of the public sector and how e-government fosters new and deeper citizen involvement within the governing process.

The Institute is committed through its work to supporting the gathering and sharing of knowledge, information and data in order to increase the understanding of how e-governance can strengthen the fundamental partnership between the public sector and the private citizen.

National Center for Public Performance Rutgers University-Newark

### Our most notable projects:

- Global E-Governance Survey
- U.S. States/Cities E-Governance Survey
- Public Performance Measurement Certification Program

### Our most recent publications:

- Building Good Governance: Reforms in Seoul
- Restoring Trust in Government: The Potential of Digital Citizen Participation
- Public Performance Worldwide International Case Study

National Center for Public Performance Rutgers University-Newark

### Rutgers E-Governance Performance Index

The instrument consists of five components-

- Security and Privacy
- Usability
- Content
- Services
- Citizen Participation

National Center for Public Performance Rutgers University-Newark

### Privacy

Privacy policies, authentication, encryption, data management, cookies

### Usability

User-friendly design, branding, length of homepage, targeted audience links or channels, and site search capabilities

#### Content

Access to current accurate information, public documents, reports, publications, and multimedia materials

#### Service

Transactional services involving purchase or register, interaction between citizens, businesses and government

### Citizen Participation

Online civic engagement, online policy deliberation, performance measures

National Center for Public Performance Rutgers University-Newark

| Scale | Description  |
|-------|--|
| 0     | Information about a given topic does not exist on the website  |
| 1     | Information about a given topic exists on the website (including links to other information and e-mail addresses)  |
| 2     | Downloadable items are available on the website (forms, audio, video, and other one-way transactions, popup boxes)   |
| 3     | Services, transactions, or interactions can take place completely online (credit card transactions, applications for permits, searchable databases, use of cookies, digital signatures, restricted access) |

For each of those five components, our research applied 18-20 measures, and each measure was coded on a scale of four-points

National Center for Public Performance Rutgers University-Newark

# Overall Rankings of Municipalities Global E-Governance Survey

|         | 2007      |       | 2005      |       | 2003      |       |
|---------|-----------|-------|-----------|-------|-----------|-------|
| Ranking | City      | Score | City      | Score | City      | Score |
| 1       | Seoul     | 87.74 | Seoul     | 81.70 | Seoul     | 73.48 |
| 2       | Hong Kong | 78.20 | New York  | 72.71 | Hong Kong | 66.57 |
| 3       | Helsinki  | 71.51 | Shanghai  | 63.93 | Singapore | 62.97 |
| 4       | Singapore | 70.32 | Hong Kong | 61.51 | New York  | 61.35 |
| 5       | Madrid    | 67.98 | Sydney    | 60.82 | Shanghai  | 58.00 |

National Center for Public Performance Rutgers University-Newark

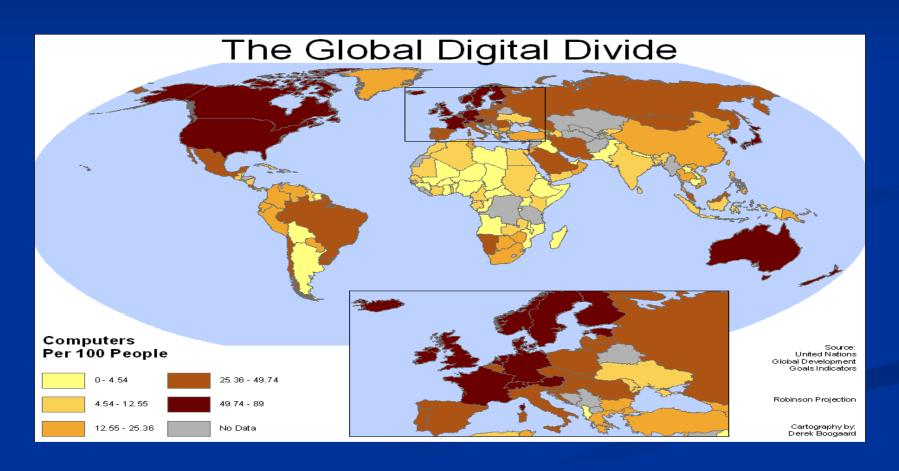
### **Global E-Governance Survey**

### Average Score by E-Governance Categories 2003 -2007

|      | Average | Usability | Content | Service | Privacy<br>& Security | Citizen<br>Participation |
|------|---------|-----------|---------|---------|-----------------------|--------------------------|
| 2007 | 34.37   | 12.53     | 7.70    | 5.99    | 4.57                  | 3.58                     |
| 2005 | 33.11   | 12.42     | 7.63    | 5.32    | 4.17                  | 3.57                     |
| 2003 | 28.49   | 11.45     | 6.43    | 4.82    | 2.53                  | 3.26                     |

# **Digital Divide**

Digital gap between individuals, households, businesses and geographic areas with regard to their opportunities to access information and communication technologies



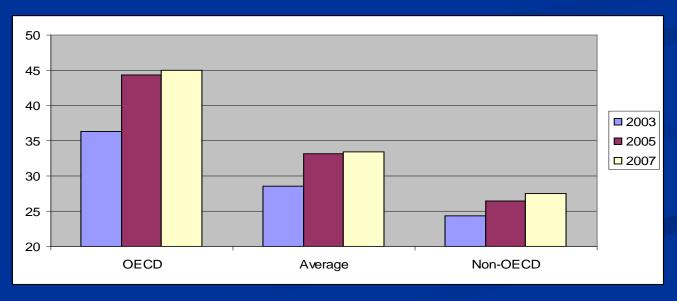
### Digital Governance in Municipalities Worldwide (2007)

A Longitudinal Assessment of Municipal Websites Worldwide

#### **Average Score of Cities in OECD Member and Non-Member Countries for 2003 - 2007**

|            | 2003  | 2005  | 2007  |
|------------|-------|-------|-------|
| OECD       | 36.34 | 44.35 | 45    |
| Non-OECD   | 24.26 | 26.50 | 27.46 |
| Difference | 12.08 | 17.85 | 17.54 |

Recent slight decrease in the digital divide between OECD and non-OECD nations

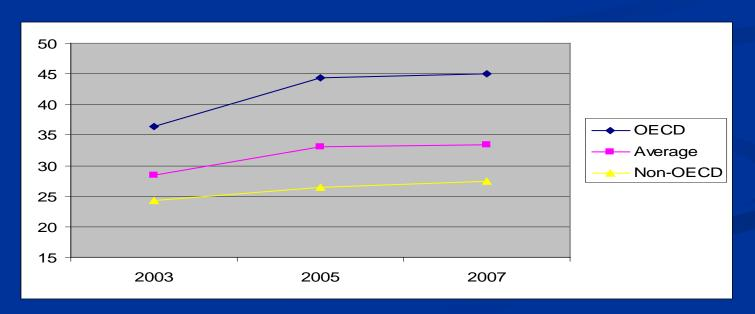


OECD nations improving at a faster rate than non-OECD nations

### Global Trends in Municipal E-Governance

|      | Oceania | Europe | South<br>America | Asia       | Average | North<br>America | Africa |
|------|---------|--------|------------------|------------|---------|------------------|--------|
| 2007 | 100%    | 100%   | 100%             | 89%        | 86%     | 70%              | 50%    |
| 2005 | 100%    | 100%   | 100%             | <b>78%</b> | 81%     | 80%              | 29%    |
| 2003 | 100%    | 97%    | 100%             | 87%        | 84%     | 75%              | 33%    |

Percentage of Cities with Official Websites by Continent 2003 - 2007



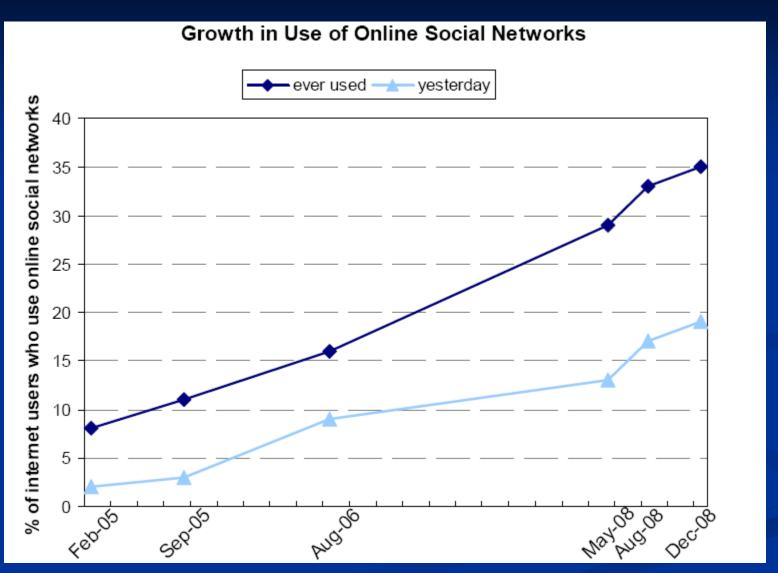
**Average Score of Cities in OECD Member and Non-Member Countries for 2003 - 2007** 

1. E-Government definition requires expansion

E-Government ———— E-Governance

- 2. Realization One Portal strategy is no longer enough (Web 2.0 3.0)
  - Twitter
  - Facebook
  - YouTube
  - Hi5





Source: Pew Internet & Family Life Project, 2009

# Social Networking Stats

- ■75% of online adults 18-24 have a profile on a social network site
- 57% of online adults 25-34 have a profile on a social network
- ■30% of online adults 35-44 have one
- ■19% of online 45 to 54 year olds have a profile
- ■10% of online 55 to 64 year olds have a profile
- 7% of online adults 65 and older have a profile
- ■50% of adult social network users have a profile on MySpace
- 22% have a profile on Facebook
- ■6% have a profile on LinkedIn

# Social Networks



- 2. Realization One Portal strategy is no longer enough (Web 2.0 3.0)
  - Blogs



- Can be more issue oriented
- Usually in greater depth
- Can be random thoughts




Second Life

3. Performance measurement must embrace & include IT metrics

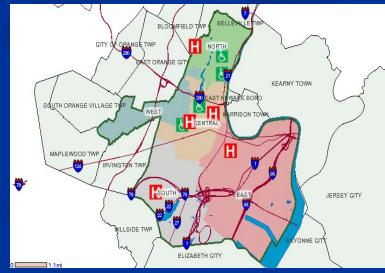








4. Implementation of GIS



- 6. Regionalism/Shared Services as a Necessity- not a Luxury
  - Pressure to Work with Other Jurisdictions
  - Regional Datacenters
  - Regional Communication Systems
  - Regional Budgets
  - Regional IT Staffing

### 7. Networking Beyond E-Government

### **Greater Public Interface**

- 311
- Web 3.0
- On-line Voting





## Web 3.0

■ Web 1.0: Anyone can Transact

■ Web 2.0: Anyone can Participate

■ Web 3.0: Anyone can Innovate

# E-Politics/E-Voting

- Each election cycle sees growth in share of people saying internet is a main source for political news
- Each election cycle sees a new tool that influences campaigns
  - Blogs in 2004
  - Video in 2006
  - In 2006, 8% of online users were active in managing user-generated political content, i.e., creating or forwarding video or blog posts
- Social networking sites, along with online video, central part of 2008 politics online story

# MuniGov2.0

- Focused on exploring the use and principles of Web 2.0 to improve services and communication via technology
- Currently has over 350 members representing over 160 local, state and federal agencies, in 8 countries
- 100% Peer Volunteers



# Global Comparisons

### **Download Speed**

### Top Countries by Download Speed

- 1. 17.83 Mb/s Korea, Republic of
- 2. 16.07 Mb/s Japan
- 3. 11.55 Mb/s Sweden
- 4. 11.28 Mb/s Lithuania
- 5. 10.33 Mb/s Romania
- 6. 10.11 Mb/s Latvia
- 7. 9.40 Mb/s Bulgaria
- 8. 8.97 Mb/s Netherlands
- 9. 7.59 Mb/s Germany
- 10. 7.39 Mb/s Russian Federation
- 11. 7.26 Mb/s Moldova, Republic of
- 12. 7.23 Mb/s Slovakia
- 13. 7.15 Mb/s Switzerland
- 14. 7.04 Mb/s Finland
- 22. 6.22 Mb/s United States

### Upload Speed

### Top Countries by Upload Speed

- 1. 8.08 Mb/s Lithuania
- 2. 7.49 Mb/s Japan
- 3. 4.43 Mb/s Bulgaria
- 4. 4.32 Mb/s Romania
- 5. 4.28 Mb/s Russian Federation
- 6. 4.10 Mb/s Sweden
- 7. 3.86 Mb/s Slovenia
- 8. 3.86 Mb/s Latvia
- 9. 3.35 Mb/s Moldova, Republic of
- 10. 3.32 Mb/s Andorra
- 11. 2.95 Mb/s Korea, Republic of
- 12. 2.79 Mb/s Asia/Pacific Region
- 13. 2.77 Mb/s Hong Kong
- 14. 2.72 Mb/s Netherlands
- 27. 1.34 Mb/s United States

Source: Ookla Net Metrics



# Thank You

NEWARK

RUTGERS
School of Public Affairs
and Administration